

INTERNATIONAL JOURNAL OF INNOVATIVE RESEARCH IN ELECTRICAL, ELECTRONICS, INSTRUMENTATION AND CONTROL ENGINEERING

# Self-Assistive System for Disabled People

# Sonali R Dinde<sup>1</sup>, Dr. Mahadev S Patil<sup>2</sup>

Electronics & Telecommunication Engg, Dept, Rajarambapu Institute of Technology, Rajaramnagar, Sakharale<sup>1, 2</sup>

Abstract: A unique idea is presented in this paper to fulfill the requirement of disabled people based on embedded system. This system is developed for disabled people. This is the system called assistive domestic focus on making it possible for disabled to motivate them that they can live independently at home. For improving quality of life for disable individuals with innovation in technology in this paper, the system will develop so that individuals can operate wheelchair using remote control and they can control home environment. In this system se design and implement 3 modes wheelchair control using remote control and home environment control and we also provide on obstacle avoidance technique which detect the obstacle present in the real time environment and provide a available path to the wheelchair.

Keywords: Embedded system, RF wireless communication, Obstacle avoidance, wireless home environment control system.

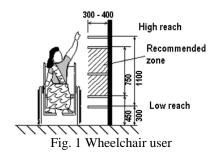
### I. INTRODUCTION

Increasing number of elderly population is accompanied with rapid increasing number of people with age-related disease and impairment. Some physically disabled people who have lost control of hands as well as legs both or either hands and legs or one hand, one leg as a result of higher level spinal cord injury, nervous system disorder, warfare fortuity and aging etc[1]. Before deciding the objective of developing system with advance system control came across various cases of disable person who need wheelchair in their daily routine are army soldier, handicapped/ disabled persons who are born with disability.

This system is developed for those persons who are either handicapped or paralyzed from legs and who cannot walk and particular those person who use wheelchair [2]. In market number of automatic wheelchairs are present which are automatic but that are costly. This system is developed for those who can not walk. So some patient can not use standard wheelchair they depends on arms muscular force[3].

There are many problems faced by handicapped/disabled people such as they can't operate wheelchair themselves and the house lighting switch design that is placed at a hight of 1500mm, as shown in fig.1. Where this situation they cannot ON and OFF the lighting switches this is difficult to disabled/handicapped people.

Therefore to developed a system and provide a facilities that can help the disabled/ handicapped to give them the best quality of life, this could encourage their enthusiasm and encouragement to carry out their lives and improved their life. By considering all these problems and disorder of disabled persons, wheelchair having advanced control movements are developed they are remote control mode depends on users when user press the key of keypad and wireless home environment control system using Morse code. In this part the RF wireless communication is Fig b. Block Diagram of electronics facility control system used[4].



Objective of System

- 1) To develop a communication device using two switches input for people living with disability
- 2) To control the wheelchair with the help of switches.
- 3)To provide a suitable path if obstacle is on the way of wheelchair.

### II. BLOCK DIAGRAM

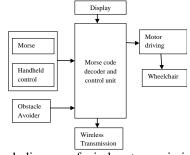


Fig a. Block diagram of wireless transmission system

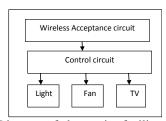


Fig 2. Block diagram



INTERNATIONAL JOURNAL OF INNOVATIVE RESEARCH IN ELECTRICAL, ELECTRONICS, INSTRUMENTATION AND CONTROL ENGINEERING

system consists of following parts. The main part of this period ("."), while a dash is represented as a minus sign ("system is remote of this system on which switches are placed. The remote is interfaced to the microcontroller. a signal for a regular length of time. The controller unit receives the signal from pressing the switch and according to that control signal the movement E. RF Module of wheelchair is changed. The obstacle detection circuit is interfaced to the controller. The controller receives the control signal from obstacle detection and according to that the direction of wheelchair changes. The output of controller is connected to the motor driver circuit which consist of relays, which is used to control DC motor's direction of rotation giving the wheelchair movement in four direction. In this system second part which is wireless home environment control circuit. The home environment control using the Morse code. The signal is transmitted through the RF transmitter and receiver receives the signal and according to that controls the electronic facility. The charger is used to charge the battery which is main source F. Microcontroller 89C52 of system. The system consists of following component and software used.

## A. PIC16F877A

Microcontroller PIC16F877A is designed to play an important role in this system. PIC has 33 input-output pin G. Obstacle Avoidance [6]. Its main advantage is, it has immunity to noise. It works in two mode of operation i.e. manual, mode and automatic mode. It decodes the Morse code which is for home environment control part. The RF modules which are for wireless communication and motor driver circuits are interfaced.

# B. Motor driver circuit

Motor driver circuit is designed to control the motor in Embedded C language is used for the programming of particular direction. In consists of 4 relays. This circuit is microcontroller. MPLAB X IDE is used to convert C to useful for converting 16F877A output 5V to relay hex language [7]. operating voltage 12V[11].



Fig. 3 Motor driver circuit

# C. Liquid Crystal Display (LCD)

Liquid crystal display of size 2x16 is used to show the status of electronic facility which are present in home such as TV, Light, Fan etc.

# D. Morse code

The second part of this system is wireless home environment control system using Morse code. There are 2 keys are used for generating the Morse code. Morse code each character entered can be translated into a predefined code is shown in fig 4. For wireless communication RF is

Fig 2.shows the block diagram of proposed system. This sequence of dots and dashes. A dot is represented as a ") [4]. Each element, dot or dash, is transmitted by sending

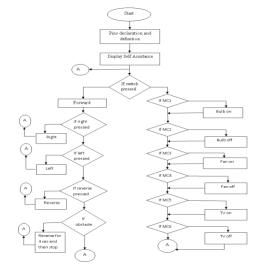
For controlling the wireless home environment the RF transmitter and receiver is used, which is used to give an output from a faraway place. By pressing the keys generate the Morse code and this signal is transmitted through the RF transmitter at frequency of 434 MHZ, this signal is received by receiver at same frequency. The encoder HT12E and decoder HT12D is required in this RF communication.HT12E encoder converts parallel to serial set of signal and decoder converts serial to parallel i.e. original signal .The LED works as indicator to indicate a transmission and reception[9]-[10].

This is an 8 bit controller, 8K byte flash memory [12]. The RF receiver is interfaced to the controller and according to that the controller controls the electronic facility such as light, fan, TV.

In obstacle avoidance circuit IR sensor is used. This infrared sensor offers simple, user friendly and fast obstacle detection using infrared; it is non contact detection. It requires 5v power supply and it is low current consumption, which is less than 10 mA. The adjustable sensing range is 2cm to 8cm.

### H. Software of system

# III. SOFTWARE DEVELOPMENT OF SYSTEM



# IV. EXPERIMENTAL RESULTS

is a simple, fast, and low-cost communication method The wireless home environment control system using collected of a series of dots, dashes, and intervals in which Morse code has been tested. The implementation of Morse



INTERNATIONAL JOURNAL OF INNOVATIVE RESEARCH IN ELECTRICAL, ELECTRONICS, INSTRUMENTATION AND CONTROL ENGINEERING Vol. 4. Issue 7. July 2016

interfaced to the PIC controller shown in fig.6.For obstacle avoidance the IR sensor is interfaced to the PIC controller as shown in fig 8. When obstacle is detected then wheelchair is moved to particular direction.DC motor is interfaced to the PIC controller for movement of wheels as shown in fig 7. The whole system of wheelchair control system with battery as shown in fig 8. The home environment control system using morse code is shown in fig.9.



Fig.4 Morse code implementation




Fig. 5 Interfacing of RF transmitter to the PIC controller



Fig. 6 Electronic facility control circuit



Fig.7 DC motor interfaced to the PIC controller



Fig.8 Whole system of wheelchair control



Fig.9 Home environment control system

### V. CONCLUSION

This system consists of two modes of operation remote control and automatic control. This works present a solution for the old as well as people who are handicapped/ disabled from legs i.e. who are not able to walk and particular those who uses wheelchair. Furthermore, obstacle detection and target tracking, all these things is implemented on wheelchair as well as wireless home environment control system using Morse code implemented on wheel chair. It is an intelligent assistive system for disable people so they can lead their normal day to day life.

### **ACKNOWLEDGMENT**

I must mention several individuals and organizations that were of enormous help in the development of this work. Prof. Dr. M. S. Patil my supervisor, philosopher and personality with a Midas touch encouraged me to carry this work. His continuous invaluable knowledgably guidance throughout the course of this study helped me to complete the work up to this stage and hope will continue in further research. I am very grateful to Rajarambapu Institute of Technology for his positive cooperation and immense kindly help during the period of work with him. In addition, very energetic and competitive atmosphere of the Electronics and Telecommunication Engineering Department had much to do with this work. I acknowledge with thanks to faculty, teaching and non-teaching staff of the department, Central library and Colleagues' sincerely thank to Dr. Mrs. S. S. Kulkarni, Director for supporting me to do this work and I am very much obliged to her.

### REFERENCES

- ShafaqueAnjumMohdShakir.Sheikh and Dinesh R. Rotake"An Evolutionary Approach for Smart Wheelchair System" the IEEE ICCSP 2015 conference
- [2] R.A.Ramlee, D.H.Z.Tang, M.M.Ismail "Smart Home System for Disabled People Via Wireless Bluetooth" International Conference on System Engineering and Technology September 11-12, 2012, Bandung, Indonesia 2012
- [3] RuquiaMirzll, Ayesha Tehseen, Joshi Kumar A. "An Indoor Navigation Approach to Aid the Physically Disabled People" International Conference on Computing, Electronics and Electrical Technologies 2012
- [4] Cheng-Hong Yang, Li-Yeh Chuang, Cheng-Huei Yang, and Ching-HsingLuo "Morse Code Application for Wireless EnvironmentalControl Systems for Severely Disabled Individuals" ieee transactions on neural systems and rehabilitation engineering, vol. 11, no. 4, December 2010
- [5] Ruijiao Li, Mohammadreza A. Oskoei, Klaus D. McDonald-Maier, Huosheng Hu "ROS Based Multi-sensor Navigation of IntelligentWheelchair" Fourth International Conference on Emerging Security Technologies 2013.
- [6] Microchip PICI6F877A Microcontroller Data sheet MPLABXIDEUserGuide, http://picmicrocontroller.com/download mplabide Top win IC programming user manual, www.topwin6.com/topswin6manual e.pdf
- HTl2EEncoderlC,www.engineersgarage.com/electronic components/htl2edatasheet.HTl2DDecoderlC,www.engineersgara ge.com/electronic components/htl2d datasheet
- [8] MotordriverTCL2N3D,www.engineersgarage.com/electronic components/11293d datasheet Atmel 89S52 microcontroller datasheet.